# Let's Learn About Fipe Safety

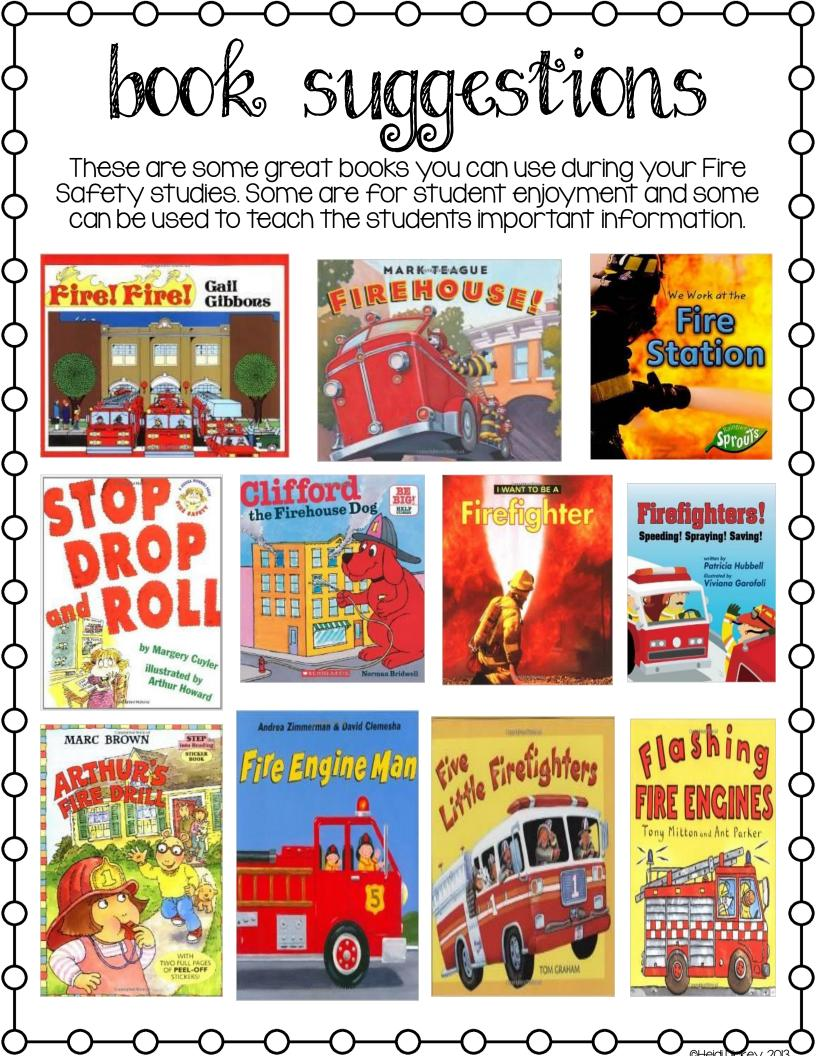


Posters, Graphic Organizers, Readers & More




Thank you for purchasing this product. This product can be used to help teach your students about Fire Safety. There are various materials with facts about fire safety, but you may still want to do your own research so you can give your students the most information

possible.



### Fire Safety Themed Graphic Organizers, Reading Passages <sup>‡</sup> Chart Parts

-2 writing prompts -KWL Charts for Firefighters, Fire Safety & Fire Trucks -Firefighters & Fire Trucks Can/Have/Are -Firefighters, Fire Safety & Fire Trucks fact pages for students to fill in -Dear Firefighter (girl and boy version) -Firefighter, Fire Safety & Fire Truck Bubble Map -2 fire safety plan pages -Fire Safety Plan Book to complete with families -2 Reading Comprehension passages -Classroom Chart Parts




Mame:	
If I were a firefigh	ter
-terr -nur	

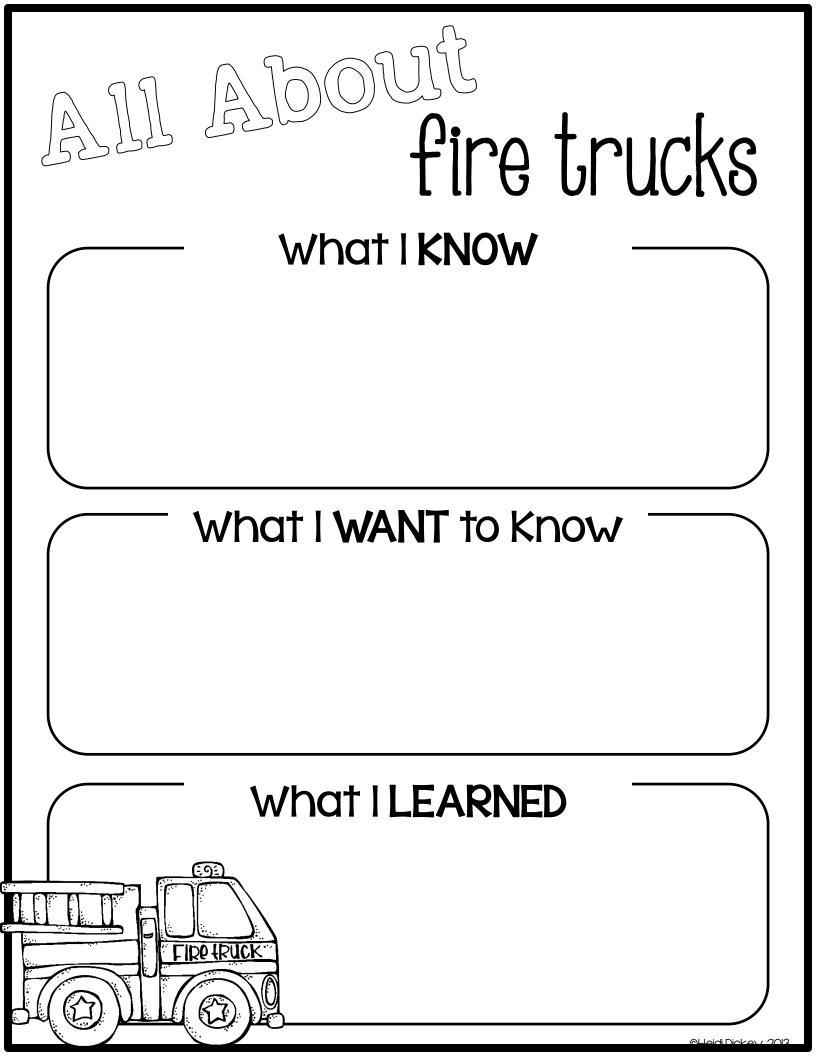
) SSS S 33


Name: _	$\mathbf{m} \cdot \mathbf{m} \cdot $	
	If I had a fire dog	
(		

) ) 5 SSS S 33










©Heidi Dickey, 2013























	Fire Safety
FIRP HRUCK	, Plan
· · · · · · · · · · · · · · · · · · ·	
· · · · · · · · · · · · · · · · · · ·	© Heidi Dickey 2013







<sup>©</sup>Heidi Dickey, 2013





My Family's Fire Safety Plan



### Let's Talk About Fire Safety

It is very important to know what to do in case of a fire. There are very important steps you must take if a fire occurs. You should have a fire escape plan in place with your family to make sure you know what to do if your house is on fire. You need to know how to get out of the house. You should never stay in the house. Get out as quick as you can.

Always stay low to the ground because smoke rises and you do not want to breath it in. If a door is closed, do not just open it. Touch the door first in order to see if it is hot and safe to open. Once you are outside, STAY outside. Do not go back inside the house.

Make sure to call 911 if there is a fire. Learn your address so that if you have to you can tell the firefighters where you live so they can come put out the fire.

If your body is on fire, you need to act quickly and follow these three steps. First, you need to stop what you are doing. Next, you need to drop to the ground. Last, you need to roll around on the ground to help put out the fire.

#### ANSWER THE QUESTIONS BELOW USING THE STORY ABOVE

1. What is the number you should call in case of a fire? \_\_\_\_

2. Why should you stay low when trying to get out of a burning house? \_\_\_\_

3. What are the three steps you should take if your body is on fire? \_\_\_\_

©Heidi Dickey, 2013

## Let's Talk About Firefighters

Firefighters are special people. They help put out fires. The firefighters drive fire trucks to fight the fires. They wear special clothes so that they do not get burns on their bodies. Firefighters use fire hoses, ladders, and axes to help them fight fires and put them out. Not all firefighters get paid to fight fires. Some of them are just volunteers, while others actually fight fires as their jobs and get paid. Once the firefighters are done putting out a fire they drive the fire truck back to the fire station, where the fire truck stays until it is needed for the next fire.

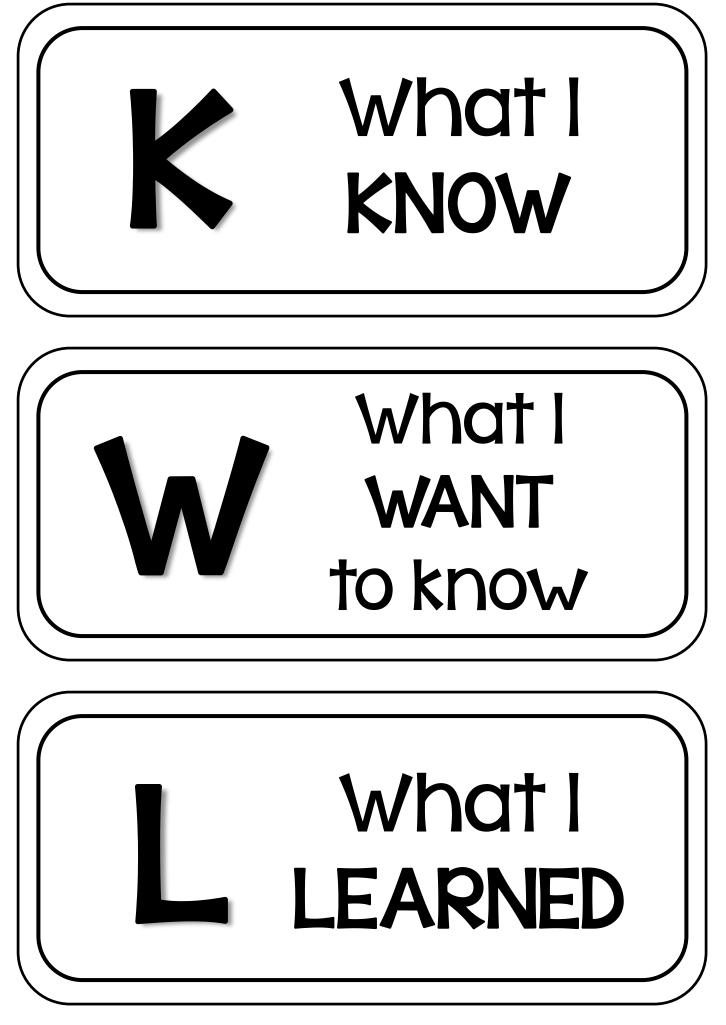
### ANSWER THE QUESTIONS BELOW USING THE STORY ABOVE

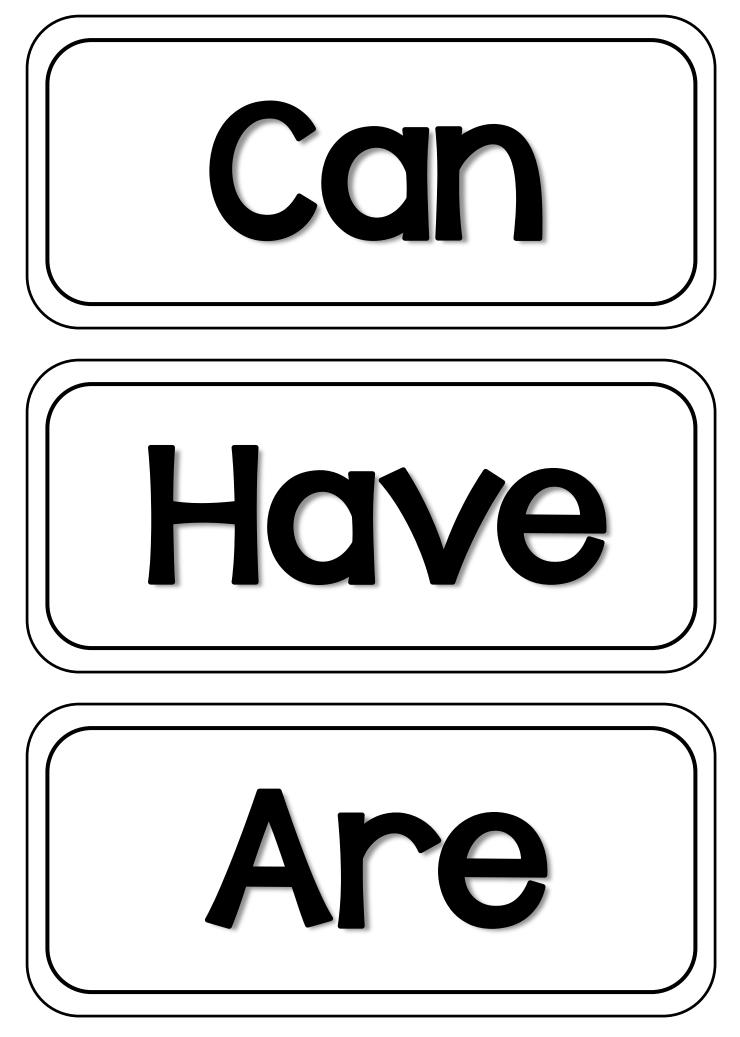
1. What does a firefighter do? \_\_\_\_\_

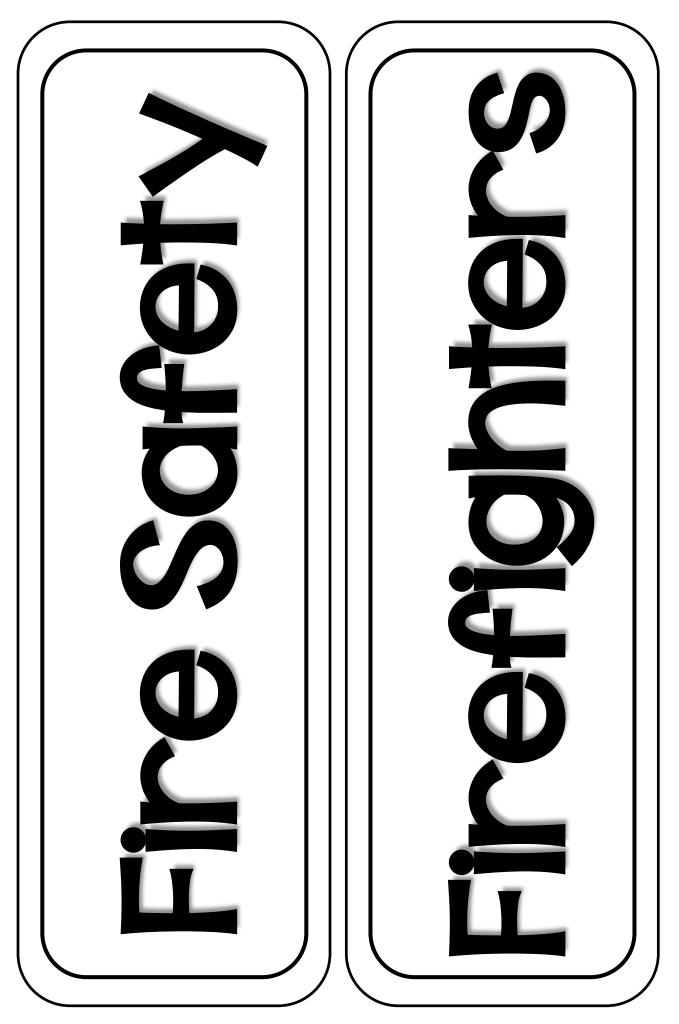
2. What kinds of things do firefighters use to fight fires? \_\_\_\_\_


3. Why do firefighters where special clothes when they are fighting fires?

©Heidi Dickey, 2013
























#### Fire Safety Labeling Activities


-Colored Labeled Firefighter Poster -B&W Labeled Firefighter Poster -2 student Firefighter Labeling activities (use for differentiation)












© Heidi Dickev, 2013

#### Fire Safety Themed Posters

-Colored Real Life Fire Safety "This is..." posters - Fire Safety "This is.." posters with clipart (these were the original posters from the first file I made)





## This is a firefighter.



## This is a fire dog.



### This is a fire truck.



### This is a fire hose.



### This is a ladder.



#### This is an axe.



### This is a fire hat.



## This is a fire hydrant.



#### This is a fire extinguisher.






## this is a fire truck.



## this is a fire Extinguisher.








#### Fire Safety Vocabulary Cards

These vocabulary cards feature real life pictures. You can use them to introduce and discuss terms as you learn about them through the fire safety unit. Display them in your classroom so students can reference them when writing and learning about fire safety.



E










#### Fire Safety Classroom and Student Reader/Big Book

-All About Fire Safety Classroom "Big" book that features real life pictures

-B&W student book that reads as the big book does so students can follow along



# All About Fire Safety By Heidi Dickey



We are firefighters. We help put out fires.

#### We get to fires in our fire truck. It holds all of our fire equipment.

**DIV. OF FIRE** 

MIFFIIN

TWE

LEFELK



A ladder, axe, and hose are all important things firefighters use to put out fires.

In the case of a fire, you need to call 911 right away.


EMERGENCY




Learn your address so you can tell the firemen where to go.



If you are on fire, stop what you are doing, drop to the ground, and roll to help put out the fire.



Written by: Leiai aickey







We are firefighters. We help put out fires.







We are firefighters. We help put out fires.




We get to fires in our fire truck. It holds all of the fire equipment.



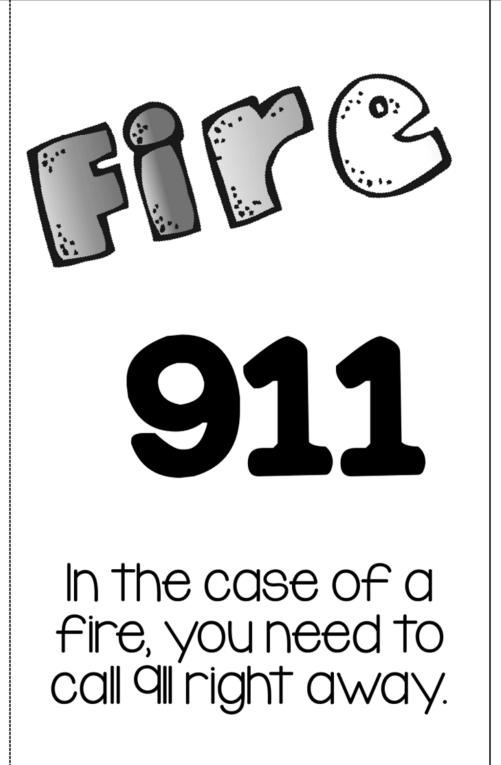
We get to fires in our fire truck. It holds all of the fire equipment.




A ladder, axe, and hose are all important things firefighters need to put out fires.




A ladder, axe, and hose are all important things firefighters need to put out fires.





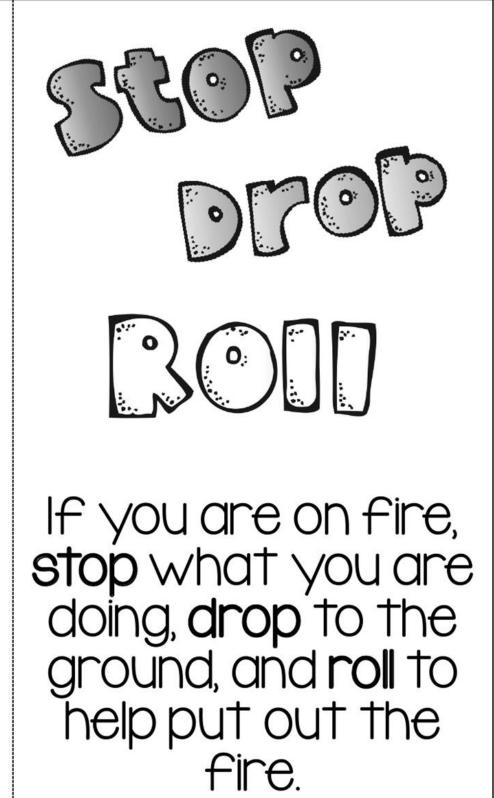


In the case of a fire, you need to call 911 right away.



Learn your address so you can tell the firemen where to go.

MY JJJARPSS:






If you are on fire, stop what you are doing, drop to the ground, and roll to help put out the fire.



## Check It Out

Check out these other thematic units just like this one. Click on the pictures to find them in my store.



### Many others also available.

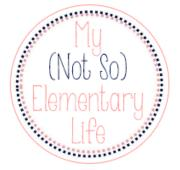
# Terms of Use

©2014 Heidi Dickey All rights reserved. Purchase of this item entitles the purchaser the right to reproduce the pages in limited quantities for classroom use only. Duplication for an entire school, an entire school system or commercial purposes is strictly forbidden without written permission from the author: mynotsoelementarylife@zitomedia.net

Copying any part of this product and placing it on the internet in any form (even a personal/classroom website) is strictly forbidden and is a violation of the Digital Millennium Copyright Act (DMCA). These items will be located by Google and traced back to the publishing site.

If you have any questions, concerns or comments please feel free to email me at: mynotsoelementarylife@zitomedia.net

Please follow my blog, tpt store, and Facebook for more classroom ideas.



#### I USE CLIPART, digital papers, and borders FROM the following people:



### I USE FONTS FROM the FOLLOWING PEOPLE:















Thank you to Lori Rosenberg from <u>Teaching With Love</u> and Laughter for the wonderful idea of this credits page.